



HEMAN 175 Skid steer loader

ONE MAN ARMY







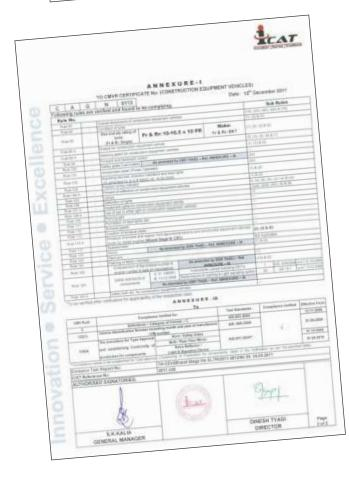
THE HEMAN 175 SKID STEER

LOADER is an engineering marvel in the earth moving equipment industry, complete with compactness, maneuverability and versatility. The finest quality of the machine is its dexterity, which is made possible by the four-wheel drive system. Each side is independent of the other maximising the mobility in a very small radius.

The drive system is hydrostatic and has each set of wheels on either side connected to an independent drive motor, through a gear train which provides slip free drive to the wheels. The forged gears are hardened for a longer life and are immersed in an oil bath providing continuous lubrication.

This machine is built on the foundation of providing operator safety, reliability, easy maintenance and low total cost of ownership. When it comes to the test of strength, endurance and surviving the tough Indian conditions, the HEMAN 175 Skid Steer Loader, has it all more than any other machine.

L L L L		The	of todal	2112E wide
VOR COMPLIANCE	RTIFICATE	VENDER	ent need 7 4 ES WALES	Dig Tube
FOR COMPLIANCE SCOOL No. Vesta Annuel Community (C. Al- landa and Community (C. Al- landa and Community (C. Al- sonia) and the Community (C. Al- community) (C. Al- alcommunity) (C. Al- alcommunity) (C. Al- alcommunity) (C. Al- Al- Al- Al- Al- Al- Al- Al- Al- Al-	A Characteria and STTL	a treeve	states .	Sealing Capacity
	of the Palaneers 174 March	1	100	(Beller Berner 1
ATE IDODEL	an Bear Loomer	Law .	ALC: UNK	1 Parton
THE STATISTICS	A. C. 1497 (\$ 1200) (200	CARACTER.		Support the Date of the D
	BE BOTH AN A PARTICULAR AND A PARTY AND A	a lost a l	the party is	and, 1980, and that on a
The State of Concernent, and addressed and addressed and the Concernent of State of State of State (State of State of State of State of State of State (State of State), and addressed of State of State (State of State).	In the property income interiors with	100000-1		
				(hate
In the Real Property lies where the second s	ATING NO. 110-11		BUSING MD.	10.04.3097
California Starty and Soldiers	27.84.2211		OR STREET	18.57.5556
	17.22 (201) and 1000 (41.00 (41.00))		DER AUS P)	31 83.3650.
Addressing for the resonantion (144) therein	10-1 1004 141 01-10 141 141	-	1.0.199521	41.41.9084
8.0717				810 EU. 2008 410 100 2006
Conception of Validation, Laplacing & Stageuring Recommendation Relates Reflected, VBL Print	mention rates		0.50 Pt 885.001	10.75.000
Bulk Sweet Hereit	-	1000		and the second diversion of the
	And in case of the second state of the second	And Descent of the local division of the loc	tender of site statute metal on factorization resultation one frame	table in the same moments
Automatical Cases and a start water back back back and a start water constant.	Contraction of the second s	and a second second	a constantino i Theorem	1
Contractions of the Contraction of the Contraction of the Contraction of the Contraction of the Contraction of the Contraction of the Contraction of the Contraction of the Contraction of the Contraction of the Contraction of the Contracti	In a contrast we find you we wanted a production of the second weak of the second we and the second weak of the second we and the second weak of the second we and the second weak of the second we are set of the second weak of the second		a constituinte i There	
And the second s			3	4-
AUTHORNMENT BEDRATTMERS.			The second	T-

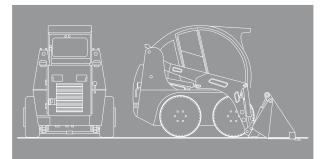




THE 10 COMMANDMENTS OF HEMAN SKID STEER LOADER

1. MANEUVERABILITY

The perfect geometry and proper weight distribution enables the HEMAN 175 to maneuver quickly and efficiently in confined areas.



2. COMPACTNESS

The HEMAN 175 is narrow and built low which allows it to work in congested areas. Low height helps in easy Mobility through small doors and passages.



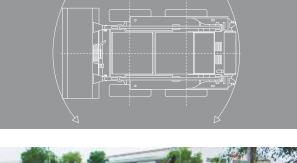
To negotiate steep gradients, four-wheel drive, low centre of gravity, correct balance and ground clearance are a must. The HEMAN 175 possesses all these qualities, which also ensure a smooth operation on all surfaces from clay, marsh and gravel to rocky ground.

4. POWER & ECONOMY

Having matched engine and drive units an efficient delivery of correct torque to wheels is achieved. Moreover, matched hydraulics provide an excellent digging power and breakout force with economical fuel consumption.

5. VERSATILITY

The HEMAN 175 turns into a multi-purpose tool with a host of attachments to suit different applications. The standard Quick Hitch makes changing from one attachment to the other, easy and slick.











6. SIMPLE OPERATION

The HEMAN 175 is ergonomically designed with precise and smooth controls for ease of operation and minimum physical effort. Even the inexperienced operators become familiar and competent with the HEMAN 175 in a very short time.

7. OPERATOR SAFETY AND COMFORT

HEMAN 175 has an optimal visibility in all directions. It comes loaded with a full rollover protective structure, comfortable adjustable seat, safety seat belt, The machine start only when the operator is siting on the seat and the safety belt is in place. As soon as the operator lifts the restraint bar, the parking brakes and locks for hydraulic control are automatically applied, the release of which only takes place when the operator is in place and restraint bar is pulled down.

8. RELIABILITY

The HEMAN 175 comes with a robust construction and fewer working parts highlighting its strength and ease. The hoses are tucked away and the engine and drive units are fully enclosed and protected.

9. EASY MAINTENANCE

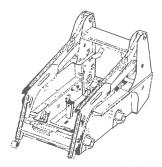
The routine maintenance is reduced to the minimum and comfort factor is given importance. Other features that add up to easy maintenance are use of single oil, self indicating warning lights along with audible warning. Access is made easy with a tilt up cab without use of any tool, thus saving time and effort. HEMAN 175 has been designed and tested in India to International standard.

10. LOW TOTAL COST OF OWNERSHIP

HEMAN 175 is the first-ever indigenously manufactured machine with an engine by Cummins/Simpsons. The machine is highly fuel efficient and maximises productivity. Together with major components from the world's largest manufacturers, this advanced design provides the best in its class.










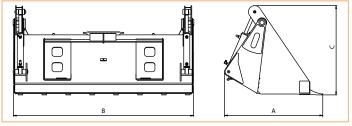






TECHNICAL SPECIFICATIONS

No. of Teeth	8 (Bolt on)	
Capacity (SAE Heaped)	0.46 Cu m	
Jaw Opening (mm)	900	
Operating Weight (Kg)	290	
Overall Length (mm)	1020	
Overall Width (mm)	1738	
Overall Height (mm)	868	



Note : All dimensions are variable within \pm 1.5%. VEPL reserves the right to change specifiations without prior notice

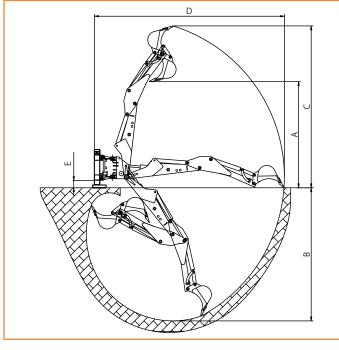
APPLICATIONS

- Construction
 Demolition
- Landscaping Renovation









A (mm)	1950	D (mm)	3545
B (mm)	2600	E (mm)	200
C (mm)	2965		

Bucket size available 300mm, 450mm, 600mm Ditch Cleaning Bucket 600 mm

Side Shift feature is also available

Note : All dimensions are variable within \pm 1.5%. VEPL reserves the right to change specifiations without prior notice

TECHNICAL SPECIFICATION

Hydraulic backhoe with transeatable frame and mechanical block, hydraulic and independent stabilize feet, main joints with pins and bushes in hardened and rectified steel, linkage kit for skid-steer loader and backhoe loader.

Digging depth (mm)	2600
Weight (Kg.)	600
Frame largeness (mm)	1400
Swing each side	90°
Oil flow (LPM)	80
Pressure (Bar)	175
Bucket Breakout Force (KN)	23





SWEEPER COLLECTOR



TECHNICAL SPECIFICATION

Sweep Collector with bucket and polypropylene brushes, universal linkage kit for skid steer loader, front and lateral protections with rubber bands. Working through the hydraulic circuit of Skid Steer Loader. Caster wheels for better and smooth operation and bolted blade.

Width (mm)	1670
Working Width (mm)	1545
Weight (Kg)	385
Brush (mm/hr)	560/32
Capacity Bucket (Lt.)	430
Continuos - Intermittent Oil Flow (Lpm)	57-68
Continuos - Intermittent Pressure (Bar)	115-124

Note : All dimensions are variable within \pm 1.5%. VEPL reserves the right to change specifiations without prior notice

OPTION

Sweeper Collector is available with suction features



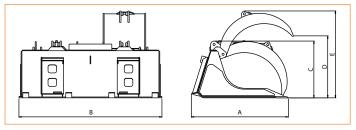


INDUSTRIAL GRAPPLER



TECHNICAL SPECIFICATIONS

No. of Grappler x Teeth	2 x 2
Max Height with Grappler Raised (mm)	1111
Jaw Opening at Max. Open Height (mm)	952
Operating Weight (Kg)	415
Overall Length (mm)	1133
Overall Width (mm)	1670
Overall Height (mm)	662



APPLICATIONS

Construction
 • Recycling
 • Landscaping

MAIN FEATURES


- Move hard to handle material easily.
- Hydraulically controlled grappler is easy to operate.
- Handles bulky, uneven loads securely.



Note : All dimensions are variable within \pm 1.5%. VEPL reserves the right to change specifiations without prior notice

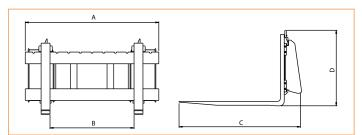


PALLET FORK



APPLICATIONS

- Move bulky or palletized material with ease
- Ideal for construction sites, farm chores, fertilizer handling, industrial plants etc.



TECHNICAL SPECIFICATIONS

A (mm)	1155
B (mm)	753
C (mm)	1095
D (mm)	638
Capacity (Kg.)	600
Approx. Weight (Kg)	138



Note : All dimensions are variable within \pm 1.5%.VAEPL reserves the right to change specifiations without prior notice

EARTH AUGER



TECHNICAL SPECIFICATIONS

Operating Weight (Kg)	70
Max. Drilling Depth (m)	1.55
Max. Auger Torque (Nm)	3500
Max. Hydraulic Pressure (Bar)	230
Max. Hydraulic Flow (Lpm)	50-80
Available Auger Bits Dia (mm)	D = 150, 300 & 450

APPLICATIONS

Dig holes for posts, piers, poles or trees.



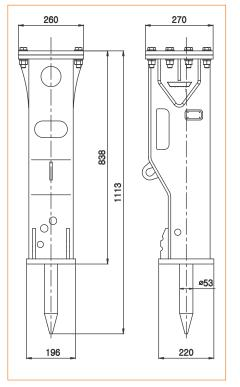
Note : All dimensions are variable within \pm 1.5%.VEPL reserves the right to change specifiations without prior notice







ROCK BREAKER



TECHNICAL SPECIFICATIONS

Working Weight (Kg)	225 kg
Impact Frequency (BPM)	600 ~ 950
Operating Pressure (Bar)	90~120
Relief Pressure (Bar)	140 ~ 160
Oil Flow (l/min)	25~40
Back Pressure (Bar)	10
Tool Diameter (mm)	53
Oil Temperature (°C)	-20 ~ +80
Hydraulic Oil Viscosity (cSt)	1000 ~ 15
Pressure Line Size (mm)	12
Return Line Size (mm)	12
Backhead Pressure (Bar)	16
Carrier Weight (Ton)	1.2 ~ 3.5

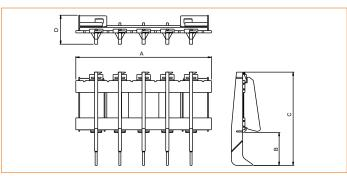
 $\it Note:$ All dimensions are variable within \pm 1.5%. VAEPL reserves the right to change specifiations without prior notice

RIPPER TOOTH



APPLICATIONS

Enables the operator to break up frozen or compacted earth surfaces and concrete or tarmac.



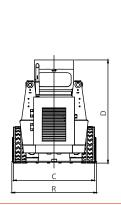


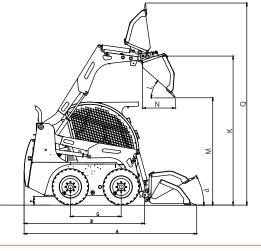
TECHNICAL SPECIFICATIONS

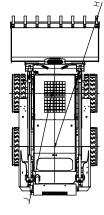
A (mm)	1200
B (mm)	310
C (mm)	850
D (mm)	256.4
Approx. Weight (Kg)	160

Note : All dimensions are variable within \pm 1.5%.VEPL reserves the right to change specifiations without prior notice









DIMENSIONS

	mm/deg
A - Length with bucket	3475
B - Length without bucket	2570
C Width with tyres	1650
D - Overall Height	2100
E - Ground clearance	190
F - Departure angle rear	26
G - Wheelbase	1023
H - Turning radius rear corner	2000
J - Turning radius bucket corner	2680
K – Pin height	3022
L – Dump angle	40
M - Dump Height	2210
N - Reach at dump height	642
P - Roll back angle at ground	28
Q - Max reach at full height	4000
R - Bucket width (Standard)	1708

FEATURES

Multi-disc parking brakes Gear drive Front cab access Fuel water trap Hydraulic parallel lift Adjustable seat Instruments audio/visual Instruments Dual element air cleaner Chassis-rigid fully welded high tensile steel structure Roof window for enhanced operating visibility. Rear window for emergency exit. Heavy duty gear boxes with slip-free gears. Axles of high ductile forgings, self lubricating.

Mechanical hitch for quick change of attachments.

Ergonomically designed seat, user friendly controls.
Visual and audio warning to prevent system failures.
Adequate inbuilt safety measures for
operator/machine.
Hydraulic tilt back cabin for maintenance ease.

Easy to maintain and service with normal tools.

TRANSMISSION

Hydrostatic 4X4 independent drive through Tandem variable displacement acial pumps Fixed displacement low speed high torque gerola motors

Final drive through positive gear boxes

TYRES

Front/ rear Max. travel speed 10X16.5-10/8PR 13 kmph

SPECIFICATION

STANDARD FEATURES

SAE Operating weight Standard bucket capacity Maximum lift height Time to raise lift arms fully Breakout force-bucket Breakout force-lift arm

Auxiliary hydraulics

Cab - swing up Tubeless tyres Key stop Lift arm stop Lifting eyes Working light

Quick hitch Roof window

Safety Seat belt

Battery charge

Charge pump pressure

Engine oil pressure

Fuel level gauge

Hour counter

Cabin light

Cabin fan

Tool kit

Battery

Starter motor

Coolant temperature gauge

Hydraulic oil temperature gauge

Rear window for emergency exit

Hydraulic clog indicator

Cab with front door lock

Wiper motor with wiper blade

Head lights with side indicators

Fuel clog indicator

Rear view mirrors

4 chamber tail lamps

Flow (Liters per min)

Working pressure (bar)

Low maintenance alternator

Air Cleaner clog warning indicator

2900 Kgs 0.40 / 0.46 cum 2955 mm 3-5 Sec. 1885Nm 1445Nm

Fuel system62 LitersEngine lub oil8.5 LitersEngine coolant16 LitersTransmission14 LitersHydraulic system70 Liters

PERFORMANCE

Rated operating capacity Tipping load 600-750 Kgs 1200-1500 Kgs

ENGINE

BS III Model Simpson S433 Industrial BS III, 35.79kW/ 48HP/ 48.67PS @2200rpm 4 Cylinder, Liquid Cooled, Diesel Engine, Naturally Aspirated

ATTACHMENTS

6 IN 1 Bucket Sweeper collector Ripper tooth Backhoe Excavator Bucket: 300mm,450mm,600mm & Ditch Cleaning bucket. Pallet Forks Industrial grappler Rock breake Snow blower Steel tracks(Track over tyres) Rubber tracks (Track over tyres) Post hole borer/ Auger Shredder Snow Blade Stump Grinder Trencher Side Tip Bucket High Tip Bucket

OPTIONAL

Heavy duty tyres/ Solid tyres -Tubeless Buckets: Varying capacities upto 0.65 cum limited to machine rating operating capacity. Servo Variant also available

Service brake: Hydraulically activated and released multi plate Fade free breaks from integral part of drive motors. Parking Brake: Electrically activated

BRAKES

HYDRAULICS

Engine driven gear pump with valve block, twin arms

ELECTRICALS

12 volts negative earth system with battery isolator

80

175

130AH

35Amp

12 V

lift cylinder with end cushion and bucket cylinders.

Note : All are variable within \pm 1.5%. Vert Equipment Pvt Ltd. reserves the right to change specifications without prior notice.



The spirit of great nations, success of great enterprises and power of great brands is built on the founding principle of Working Together. The guts to face everyday challenges and emerging victorious each time, evolves from this belief. The people and resources involved in the process walk together, inspiring each other to attain new heights.

Marching forward on this philosophy, Vectra has mustered the finest technology and infrastructure with the best talent in the industry, to constantly work together for delivering nothing other than the best. This belief comes from our inherent values of integrity, commitment, innovation, the passion to succeed and most of all teamwork. Standing on this platform emerges our strength of becoming a force to reckon with a force the world knows as Vectra.

VERT EQUIPMENT PRIVATE LIMITED

(Formerly known as Vectra Advanced Engineering Pvt. Ltd.)

Factory : Plot No. 22 , Udyog Vihar, Greater Noida, Gautam Budh Nagar, Uttar Pradesh - 201 306, India. Phone :+91-120-474 6300, Fax :+91-120-474 6376, E-mail : vectradel@vertepl.com, marketing@vertepl.com

Regd. Office : Vectra House, No. 15, 1st Main Road, 6th Cross, Gandhinagar, Bengaluru - 560 009, India. Phone : +91-80-4129 0011, Fax : +91-80-4151 6422,

Email : marketing@vertepl.com

	Dealers Stamp	

www.vertepl.com